

## **PRODUCT GUIDE**

# ELITE 12" SCARF RACK 300.3080.12.[FIN]

#### **DESCRIPTION & SPECIFICATIONS**

Don't hide the cheerfulness your scarves bring to your closet - display your most stylish accessories with the fully extendable 12" Scarf Rack.

SIZE & CAPACITY | 12" w 5 hooks

AVAILABLE FINISHES



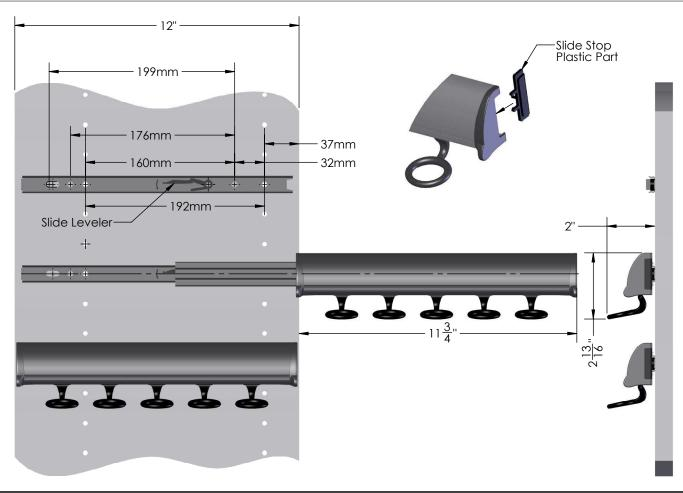






Matte Aluminum, Polished Chrome, Matte Nickel, Oil Rubbed Bronze, Polished Brass





#### **INSTRUCTIONS & SPECIFICATIONS**

STEP 1: Press slide leveler down and remove the slide rail from the rack. STEP 2: Mount slide rail to partition using euro screws.

STEP 3: Extend the slide on the rack and re-install on the mounted slide rail. STEP 4: Insert slide stop and set rack to fully retracted position.

- Two (2) 5mm Euro Screws are required to mount.

FINISH	CODE (FIN)
MATTE ALUMINUM W CHROME	MALCR
POLISHED CHROME	CR
MATTE NICKLE	MNL
OIL RUBBED BRONZE	ORB
POLISHED BRASS	BS



## **PRODUCT GUIDE**

## ELITE 14" SCARF RACK 300.3080.14.[FIN]

#### **DESCRIPTION & SPECIFICATIONS**

Don't hide the cheerfulness your scarves bring to your closet - display your most stylish accessories with the fully extendable 14" Scarf Rack.

SIZE & CAPACITY | 14" w 6 hooks

AVAILABLE FINISHES



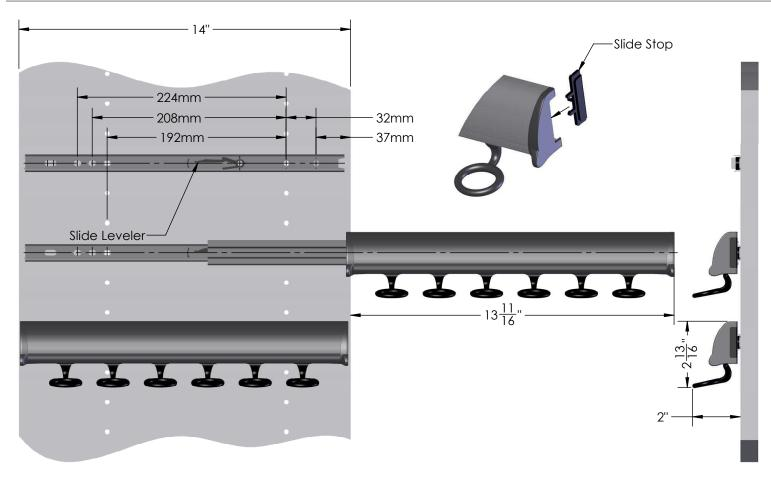






Matte Aluminum, Polished Chrome, Matte Nickel, Oil Rubbed Bronze, Polished Brass





### INSTRUCTIONS & SPECIFICATIONS

 $\ensuremath{\mathsf{STEP}}\xspace\, 1\!\!:$  Press slide leveler down and remove the slide rail from the rack.

STEP 2: Mount slide rail to partition using euro screws.

STEP 3: Extend the slide on the rack and re-install on the mounted slide rail.

STEP 4: Insert slide stop and set rack to fully retracted position.

- Two (2) 5mm Euro Screws are required to mount.

FINISH	CODE (FIN)
MATTE ALUMINUM W CHROME	MALCR
POLISHED CHROME	CR
MATTE NICKLE	MNL
OIL RUBBED BRONZE	ORB
POLISHED BRASS	BS



## **PRODUCT GUIDE**

# ELITE 18" SCARF RACK 300.3080.18.[FIN]

#### **DESCRIPTION & SPECIFICATIONS**

Don't hide the cheerfulness your scarves bring to your closet - display your most stylish accessories with the fully extendable 18" Scarf Rack.

SIZE & CAPACITY | 18" w 8 hooks

AVAILABLE FINISHES



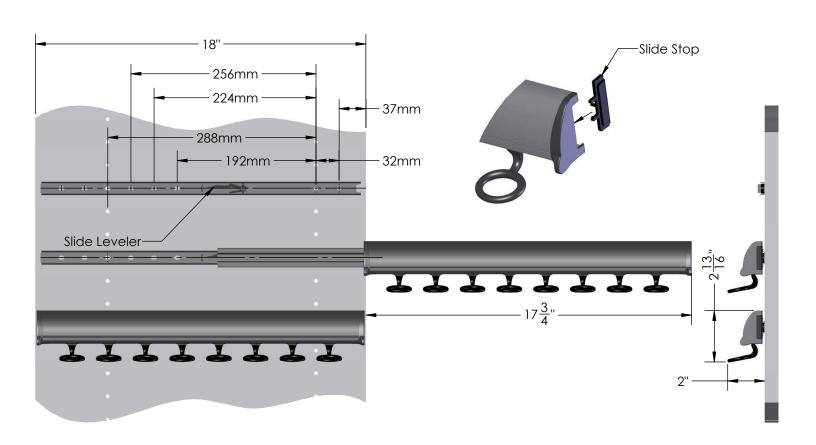






Matte Aluminum, Polished Chrome, Matte Nickel, Oil Rubbed Bronze, Polished Brass





### INSTRUCTIONS & SPECIFICATIONS

STEP 1: Press slide leveler down and remove the slide rail from the rack.

STEP 2: Mount slide rail to partition using euro screws.

STEP 3: Extend the slide on the rack and re-install on the mounted slide rail. STEP 4: Insert slide stop and set rack to fully retracted position.

- Two (2) 5mm Euro Screws are required to mount.

FINISH	CODE (FIN)
MATTE ALUMINUM W CHROME	MALCR
POLISHED CHROME	CR
MATTE NICKLE	MNL
OIL RUBBED BRONZE	ORB
POLISHED BRASS	BS